Unit: mm

TOSHIBA LED Lamps

TLWJ1100(T11)

Panel Circuit Indicator

• Surface-mount devices

• $3.2 \text{ (L)} \times 2.8 \text{ (W)} \times 1.9 \text{ (H)} \text{ mm}$

• LED chip + phosphor

• Luminous intensity: Iv = 750 mcd (typ.) @20mA

Color: White

• Chromaticity (typ.): Cx=0.32,Cy=0.31

• Topr / Tstg = -40 to 100°C

• Reflow soldering is possible

• Applications: automotive use,

backlighting etc.

• Standard embossed tape packing: T11 (2000/reel)

8-mm tape reel

Color and Material

Product Name	Color	Material
TLWJ1100	White	InGaN

1. Anode 2. Cathode Index Tolerance: ±0.2 JEDEC — JEITA — TOSHIBA 4-3R1

Weight: 0.035 g (typ.)

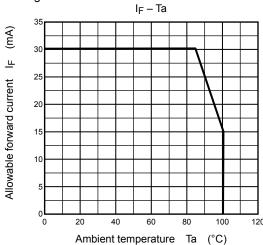
Absolute Maximum Ratings (Ta = 25°C)

Characteristics		Symbol	Rating	Unit
Forward Current	(Note 1)	lF	30	mA
Power Dissipation		P_{D}	120	mW
Operating Temperature		T _{opr}	-40~100	°C
Storage Temperature		T _{stg}	-40~100	°C

Note: Using continuously under heavy loads (e.g. the application of high temperature/current/voltage and the significant change in temperature, etc.) may cause this product to decrease in the reliability significantly even if the operating conditions (i.e. operating temperature/current/voltage, etc.) are within the absolute maximum ratings.

Please design the appropriate reliability upon reviewing the Toshiba Semiconductor Reliability Handbook ("Handling Precautions"/"Derating Concept and Methods") and individual reliability data (i.e. reliability test report and estimated failure rate, etc).

Note 1: Forward current derating



Electrical Characteristics (Ta = 25°C)

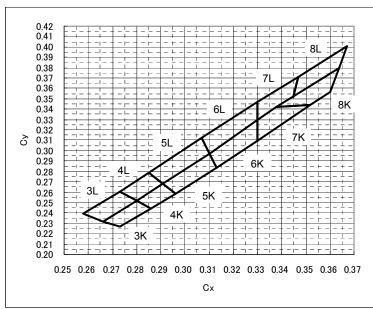
Characteristics	Symbol	Test condition	Min.	Тур.	Max.	Unit
Forward Voltage	V _F	I _F = 20 mA	2.8	3.3	4.0	V
Reverse Voltage	V _R	I _R = 10 mA	_	0.75		V

Optical Characteristics (Ta = 25°C)

Characteristics	Symbol	Test condition	Min.	Тур.	Max.	Unit
Chromaticity	C _x	I _F = 20 mA	(Note 2)		_	
Cinomaticity	Су	I _F = 20 mA		(Note 2)		_
Luminous Intensity (Note 3)	ly	I _F = 20 mA	400	750	1250	mcd

Note 2: The product is tested at the following chromaticity coordinate groups.

Test conditions: IF=20mA, Ta=25°C Tolerance: +/-0.01



	Сх	Cv		Сх	Cv		Сх	Cv
	0.273	0.227		0.296	0.259		0.330	0.310
3K	0.266	0.232	5K	0.291	0.268	7K	0.330	0.330
J.	0.280	0.252	οĸ	0.310	0.297	/ K	0.338	0.342
	0.286	0.244		0.313	0.284		0.352	0.344
	0.266	0.232		0.291	0.268		0.330	0.330
3L	0.258	0.239	5L	0.285	0.279	7L	0.330	0.347
JL	0.273	0.261		0.307	0.312		0.347	0.371
	0.280	0.252		0.310	0.297		0.345	0.352
	0.286	0.244		0.313	0.284		0.352	0.344
4K	0.280	0.252	6K	0.310	0.297	8K	0.338	0.342
411	0.291	0.268	OIX	0.330	0.330	OIX	0.364	0.380
	0.296	0.259		0.330	0.310		0.360	0.357
	0.280	0.252		0.310	0.297		0.345	0.352
4L	0.273	0.261	6L	0.307	0.312	8L	0.347	0.371
76	0.285	0.279	OL	0.330	0.347	OL	0.367	0.401
	0.291	0.268		0.330	0.330		0.364	0.380

Note 3: Iv rank classification

TOSHIBA

Test conditions: IF=20mA, Ta=25°C

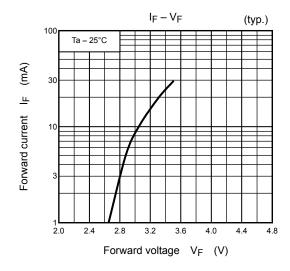
Product name		Luminous intensity I _V			
		min	typ	max	lF
TLWJ1100(T11)		400	750	1250	
	UA	400	_	800	20
VA		630	_	1250	
Unit			mcd		mA

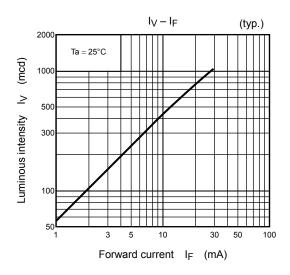
The specification on the above table is used for Iv classification of LEDs in Toshiba facility. Each reel includes the same rank LEDs. Let the delivery ratio of each rank be unquestioned.

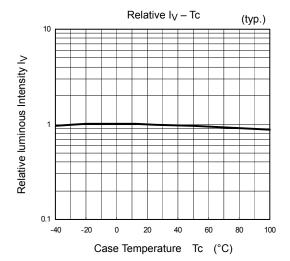
Note 4: Caution

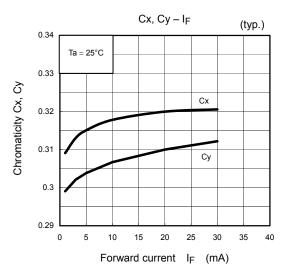
This product is designed as a general display light source usage, and it has applied the measurement standard that matched with the sensitivity of human's eyes. Therefore, it is not intended for usage of functional application (ex. Light source for sensor, optical communication and etc) except general display light source.

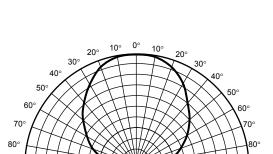
TLWJ1100







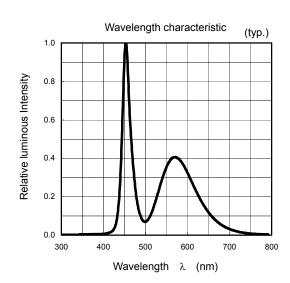




0.2 0.4

Radiation pattern

 $Ta = 25^{\circ}C$ (typ.)



Packaging

These LED devices are packed in an aluminum envelope with a silica gel and a moisture indicator to avoid moisture absorption. The optical characteristics of the devices may be affected by exposure to moisture in the air before soldering and they should therefore be stored under the following conditions:

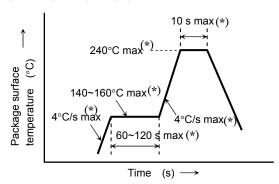
- 1. This moisture proof bag may be stored unopened within 12 months at the following conditions. Temperature: $5^{\circ}\text{C}\sim30^{\circ}\text{C}$
 - Humidity: 90% (max)
- 2. After opening the moisture proof bag, the devices should be assembled within 168 hours in an environment of 5°C to 30°C/60% RH or below.
- 3. If upon opening, the moisture indicator card shows humidity 30% or above (Color of indication changes to pink) or the expiration date has passed, the devices should be baked in taping with reel.
 - After baking, use the baked devices within 72 hours, but perform baking only once.
 - Baking conditions: 60±5°C, for 12 to 24 hours.
 - Expiration date: 12 months from sealing date, which is imprinted on the same side as this label affixed.
- 4. Repeated baking can cause the peeling strength of the taping to change, then leads to trouble in mounting. Furthermore, prevent the devices from being destructed against static electricity for baking of it.
- 5. If the packing material of laminate would be broken, the hermeticity would deteriorate. Therefore, do not throw or drop the packed devices.

Mounting Method

Soldering

· Reflow soldering

Temperature profile (example)



- The product is evaluated using above reflow soldering conditions. No additional test is performed exceed the
 condition (i.e. the condition more than (*)MAX values) as a evaluation. Please perform reflow soldering under
 the above conditions.
- Please perform the first reflow soldering with reference to the above temperature profile and within 168 h of opening the package.
- Second reflow soldering
 - In case of second reflow soldering should be performed within 168 h of the first reflow under the above conditions.
- Storage conditions before the second reflow soldering: 30°C, 60% RH (max)
- · Make any necessary soldering corrections manually.

(only once at each soldering point)

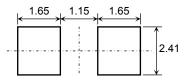
Soldering iron : 25 W
Temperature : 300°C or less
Time : within 3 s

• If the product needs to be performed by other soldering method (ex. wave soldering), please contact Toshiba sales representative.

5

Recommended soldering pattern

Unit: mm





Cleaning

When cleaning is required after soldering, Toshiba recommends the following cleaning solvents. It is confirmed that these solvents have no effect on semiconductor devices in our dipping test (under the recommended conditions). In selecting the one for your actual usage, please perform sufficient review on washing condition, using condition and etc.

ASAHI CLEAN AK-225AES : (made by ASAHI GLASS)

KAO CLEAN TROUGH 750H : (made by KAO)

PINE ALPHA ST-100S : (made by ARAKAWA CHEMICAL)
TOSHIBA TECHNOCARE : (made by GE TOSHIBA SILICONES)

(FRW-17, FRW-1, FRV-100)

Precautions when Mounting

Do not apply force to the plastic part of the LED under high-temperature conditions.

To avoid damaging the LED plastic, do not apply friction using a hard material.

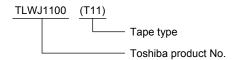
When installing the PCB in a product, ensure that the device does not come into contact with other emponents.

Tape Specifications

1. Product number format

The type of package used for shipment is denoted by a symbol suffix after the product number. The method of classification is as below. (this method, however does not apply to products whose electrical characteristics differ from standard Toshiba specifications)

- (1) Tape Type: T11 (4-mm pitch)
- (2) Example

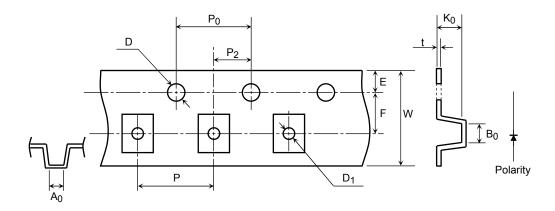


2. Tape dimensions

Unit: mm

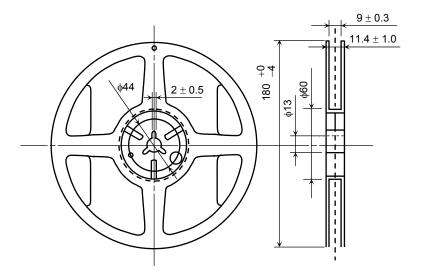
Symbol	Dimension	Tolerance
D	1.5	+0.1/-0
Е	1.75	±0.1
P ₀	4.0	±0.1
t	0.3	±0.05
F	3.5	±0.05
D ₁	1.5	±0.1

Symbol	Dimension	Tolerance
P ₂	2.0	±0.05
W	8.0	±0.3
Р	4.0	±0.1
A ₀	2.9	±0.1
B ₀	3.7	±0.1
K ₀	2.3	±0.1

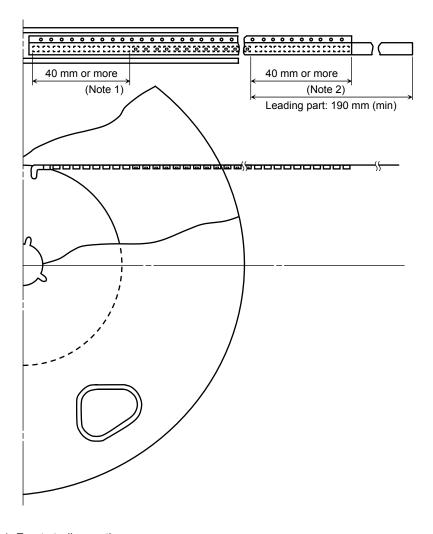


3. Reel dimensions

Unit: mm



4. Leader and trailer sections of tape



Note1: Empty trailer section

Note2: Empty leader section



5. Packing form

(1) Packing quantity

Reel	2,000 pcs
Carton	10,000 pcs

(2) Packing form: Each reel is sealed in an aluminum pack with silica gel.

6. Label format

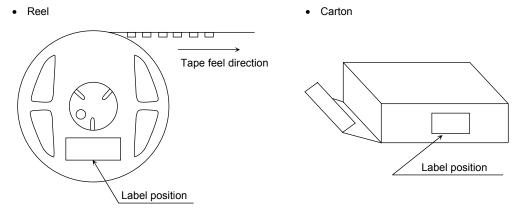
(1) Example: TLWJ1100 (T11)

P/N:				TO
TYPE	TLWJ1100			
ADDC	(T11)	Q'TY	2,000 pcs	
	ber Key code for TSB SYMBOL)	32C	2000	

Use under 5-30degC/60%RH within 168h



(2) Label location



 The aluminum package in which the reel is supplied also has the label attached to center of one side.

8

RESTRICTIONS ON PRODUCT USE

20070701-EN GENERAL

- The information contained herein is subject to change without notice.
- TOSHIBA is continually working to improve the quality and reliability of its products. Nevertheless, semiconductor devices in general can malfunction or fail due to their inherent electrical sensitivity and vulnerability to physical stress. It is the responsibility of the buyer, when utilizing TOSHIBA products, to comply with the standards of safety in making a safe design for the entire system, and to avoid situations in which a malfunction or failure of such TOSHIBA products could cause loss of human life, bodily injury or damage to property. In developing your designs, please ensure that TOSHIBA products are used within specified operating ranges as set forth in the most recent TOSHIBA products specifications. Also, please keep in mind the precautions and conditions set forth in the "Handling Guide for Semiconductor Devices," or "TOSHIBA Semiconductor Reliability Handbook" etc.
- The TOSHIBA products listed in this document are intended for usage in general electronics applications (computer, personal equipment, office equipment, measuring equipment, industrial robotics, domestic appliances, etc.). These TOSHIBA products are neither intended nor warranted for usage in equipment that requires extraordinarily high quality and/or reliability or a malfunction or failure of which may cause loss of human life or bodily injury ("Unintended Usage"). Unintended Usage include atomic energy control instruments, airplane or spaceship instruments, transportation instruments, traffic signal instruments, combustion control instruments, medical instruments, all types of safety devices, etc.. Unintended Usage of TOSHIBA products listed in his document shall be made at the customer's own risk.
- The products described in this document shall not be used or embedded to any downstream products of which manufacture, use and/or sale are prohibited under any applicable laws and regulations.
- The information contained herein is presented only as a guide for the applications of our products. No
 responsibility is assumed by TOSHIBA for any infringements of patents or other rights of the third parties which
 may result from its use. No license is granted by implication or otherwise under any patents or other rights of
 TOSHIBA or the third parties.
- Please contact your sales representative for product-by-product details in this document regarding RoHS
 compatibility. Please use these products in this document in compliance with all applicable laws and regulations
 that regulate the inclusion or use of controlled substances. Toshiba assumes no liability for damage or losses
 occurring as a result of noncompliance with applicable laws and regulations.